#### DF125AVB-8 Assembly Guide

This ATV is suggested to assemble by professional mechanic only, Red Fox Powersports is not responsible for any damage or accident occur before or during operation by improper assembly.

1. Install front Bumper Guard





### 2. Install Handlebar











### 3. Install Rear Wheel







# 4. Install Rear Rack & Kill Switch














5. Install front Suspension








# 6. Install Spindle & Front Wheel
















### 7. Install Battery









- 8. To start ATV (make sure the kill switch is off, hold the brake lever and press the starter button)
- 9. To Remote shut off the ATV (press the lock button on the remote, and press unlock to enable start, if you do not press the unlock button, it will not allow you start the ATV in any ways)